

slo-syn°

KM SERIES




Superior Electric SLO-SYN — long recognized as the leader in step motor technology, has achieved new levels of performance with its high energy KM Series of stepping motors.

Utilizing the latest in design and magnetic technologies, KM Series motors produce double the torque of their predecessors. This achievement allows the user to reduce the size and weight of the motor, increase system performance, improve productivity and reduce cost.



The KM Series is available with a variety of windings and is compatible with nearly all available step motor drives. Specific winding configurations provide a perfect match to Superior's full, half, and micro step drive packages.

Produced in an ISO9001 environment, these high technology steppers are backed with the quality and reliability of a company known for performance and value since 1938.



HIGH TORQUE STEP MOTORS

FEATURES

- 7 sizes with holding torque ratings from 68 to 1155 oz-in (48 to 816 Ncm)
- NEMA 23 and 34 frame sizes available
- ± 2% typical step accuracy
- Operate in full-step (1.8°) or half-step (0.9°) increments
- Can be microstepped to achieve increments as small as .0072°
- Can operate at rates to 20,000 steps per second (6000 rpm)
- UL and Canadian Recognized
- CE compliant motors available


- Up to 200% rated torque reserve capacity for peak performance (limited duty cycle)
- Can withstand over 2 times rated current without demagnetization
- Motors with double end shafts are provided with holes in rear end bell for encoder mounting
- Wide range of windings available with 4 or 6 connections for use with bipolar or unipolar drives
- Rugged construction to provide long life
- Standard terminal box, encoders, and precision gearheads available

SPECIFICATIONS										
MOTOR TYPE	HOLDING TORQUE 2-ON AT RATED CURRENT (minimum) oz-in (Ncm)		ROTOR INERTIA oz-in-sec ²	MAXIMUM OVERHANG LOAD	MAXIMUM THRUST LOAD	RESIDUAL TORQUE (typical)	TYPICAL MOTOR WEIGHT			
	Unipolar	Bipolar	(kg-cm²)	lbs (kg)	lbs (kg)	oz-in (Ncm)	lbs (kg)			
KML060	54 (38)	68 (48)	.00154 (.108)	15 (6.81)	25 (11.35)	2 (1.41)	1.03 (.47)			
KML061	128 (90.4)	170 (120)	.0034 (.24)	15 (6.81)	25 (11.35)	3 (2.11)	1.6 (0.73)			
KML062	188 (134)	250 (177)	.0056 (.395)	15 (6.81)	25 (11.35)	6 (4.24)	2.3 (1.04)			
KML063	263 (186)	350 (247)	.0084 (.593)	15 (6.81)	25 (11.35)	7 (4.94)	3.2 (1.45)			
KML091	305 (215)	385 (272)	.016 (1.13)	25 (11.35)	50 (22.7)	10 (7.06)	3.8 (1.73)			
KML092	610 (431)	770 (544)	.031 (2.19)	25 (11.35)	50 (22.7)	15 (10.6)	6.2 (2.82)			
KML093	915 (646)	1155 (816)	.047 (3.32)	25 (11.35)	50 (22.7)	23 (16.2)	8.7 (3.95)			







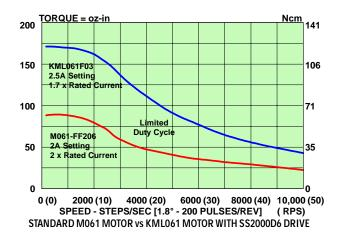


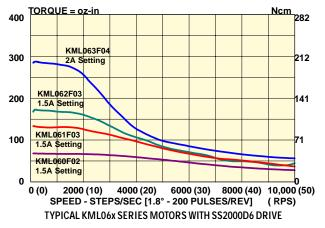
SPECIFICATIONS

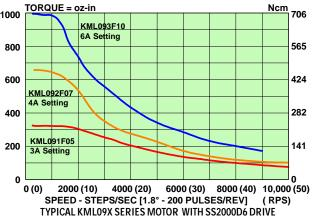
Motor Type	No. of Leads	Current (amps)	Voltage (Vdc)	Resistance (ohms)	Inductance (mH)
KML060F02	4	1.05	3.76	3.58	15.8
KML060F05	4	2.7	1.71	.636	2.53
KML060F08	4	4.0	1.11	.277	1.0
KML060F11	4	5.3	0.986	.186	.632
KML060S03	6	1.48	2.85	1.93	3.95
KML060S08	6	3.8	1.28	.336	.632
KML061F02	4	1.05	5.19	4.94	30.1
KML061F03	4	1.4	4.19	3.0	15.5
KML061F05	4	2.7	2.3	.851	4.56
KML061F11	4	5.4	1.24	.23	1.14
KML061S02	6	1.0	6.44	6.44	17.45
KML061S04	6	2.06	3.0	1.46	3.50
KML061S08	6	3.8	1.74	.459	1.10
KML062F03	4	1.5	4.40	2.93	16.9
KML062F05	4	2.5	3.13	1.25	7.14
KML062F07	4	3.3	2.48	.75	3.38
KML062F13	4	6.6	1.33	.202	.847
KML062S04	6	2.12	3.11	1.47	4.22
KML062S06	6	3.0	2.81	.936	2.51
KML062S09	6	4.67	1.75	.375	.845
KML063F03	4	1.5	6.07	4.05	23.9
KML063F04	4	1.8	4.95	2.75	17.0
KML063F07	4	3.3	3.43	1.04	6.16
KML063F13	4	6.6	1.85	.280	1.54
KML063S04	6	2.12	4.28	2.02	5.97
KML063S09	6	4.67	2.52	.540	1.57
KML091F05	4	2.7	3.0	1.11	11.4
KML091F07	4	3.3	2.52	.764	7.52
KML091F13	4	6.6	1.26	.191	1.88
KML091S02 KML091S06 KML091S08 KML091S09	6 6 6	1.0 3.1 3.8 4.67	9.28 2.91 2.1 1.78	9.28 .94 .553 .382	47.45 4.70 2.85 1.88
KML092F07	4	3.25	3.48	1.07	11.2
KML092F13	4	6.5	1.74	.268	2.86
KML092S09	6	4.6	2.46	.535	2.80
KML093F07	4	3.4	4.9	1.44	17.9
KML093F08	4	4.0	3.95	.988	12.8
KML093F10	4	5.1	3.21	.629	8.31
KML093F14	4	6.8	2.45	.36	4.48
KML093S07	6	3.5	4.41	1.26	8.31
KML093S10	6	4.8	3.46	.72	4.48

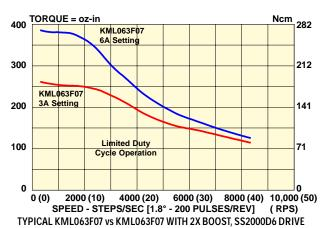
Motor Case Temperature: 100°C (212°F) max.

Ambient Temperature Range: -40°C to +65°C (-40°F to +149°F)

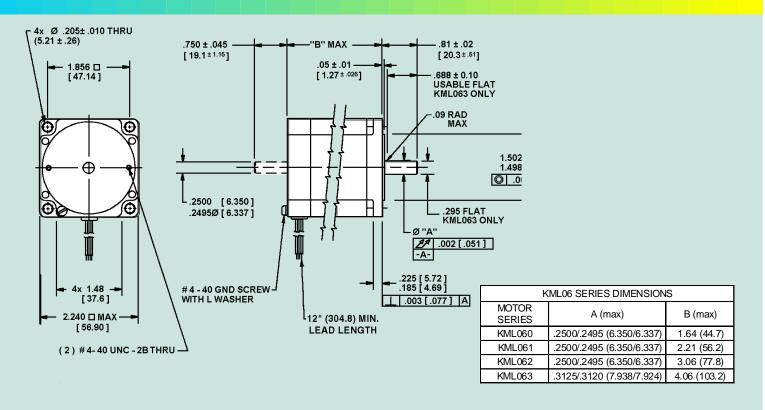


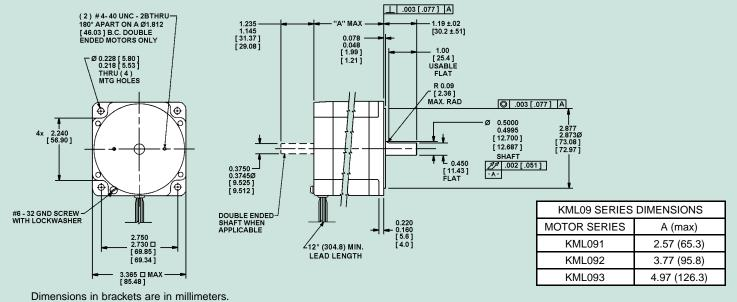




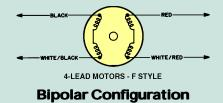


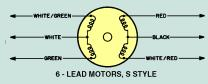
DIMENSIONAL DRAWINGS





WIRING DIAGRAMS





Unipolar Configuration

Distribution Coast-To-Coast and International

Superior Electric, part of the Colfax Automation Group, is a global leader in the engineering, manufacturing, and marketing of precision motion and control products for industrial applications. All SLO-SYN® step motors, servo motors and controls are backed by highly specialized engineers and service people who can help solve your production challenges. Superior Electric's capabilities and products have improved operations for companies around the world.

Through an extensive authorized distributor network, Superior Electric products are available worldwide. These distributors provide convenient services by offering technical support, replacement parts, and literature, as well as an extensive inventory of models off-the-shelf for the fastest possible delivery. Call Superior Electric customer service for ordering and application information or for the address of the nearest authorized distributor for Superior Electric products.

In U.S.A. and Canada

ELECTRO SALES CO., INC.

100 Fellsway West, Somerville MA 02145 U.S. Phone: (617) 666-0500 ~ Fax: (617) 628-2800 In Europe Call (617) 666-0500

Colfax Automation Brand names:

Superior Electric SLO-SYN® Step/Servo Motors and Controls LUXTROL® Lighting Controls

POWERSTAT® Variable Transformers **STABILINE®** Power Protection Products

5-WAY® Binding Posts **SUPERCON®** Electrical Connectors

Fincor Electronics FINCOR® Adjustable Speed Drives **BRONCO®** AC and DC Drives

> **SECO®** Adjustable Speed Drives **NEXTDRIVE™** Adjustable Frequency

Drives

Systems

Warner Engineered Integrator of Superior Electric, Fincor Electronics, and Warner Linear components as well as components of other manufacturers into complete motion

control/drive system solutions.

Web Site: www.electrosales.com/warner





Warner Engineered Systems

Fincor Electronics